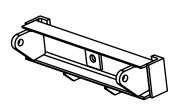
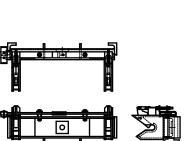
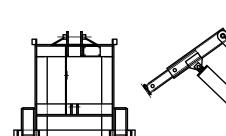
HENDERSON HITCHES



PIN HITCH Plow Portion 21", 30.5" AND 33.5"



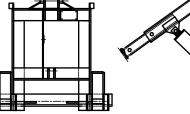
QUICK HITCH **Plow Portion** 30.5" and 33.5"



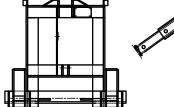
LOW PROFILE PIN HITCH

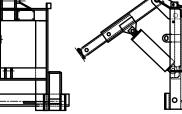
Truck Portion

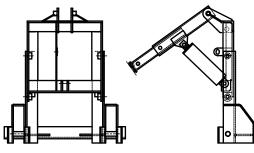
30.5" - 33.5" - 21"/30.5" COMBO



LOW PROFILE QUICK HITCH Truck Portion 30.5" and 33.5"





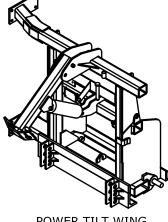


MANUAL TILT PIN HITCH

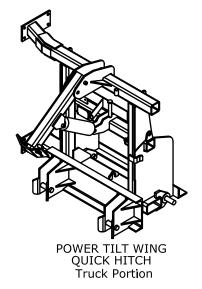
Truck Portion 30.5" - 33.5" - 21"/30.5"COMBO

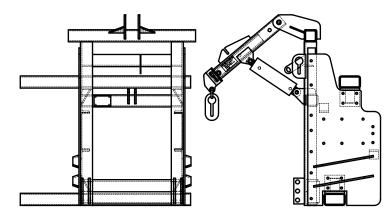
MANUAL TILT QUICK HITCH Truck Portion 30.5" and 33.5"

Ŧ

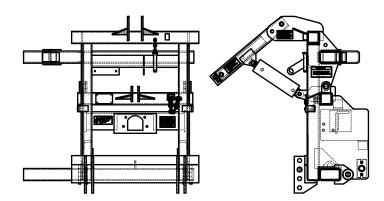


POWER TILT WING **PIN HITCH Truck Portion**





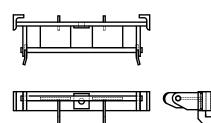
NON-TILT HD WING PIN HITCH Truck Portion



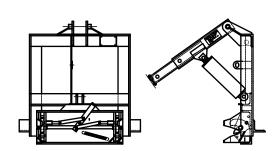
POWER TILT HD WING PIN HITCH **Truck Portion**

05/05/2004

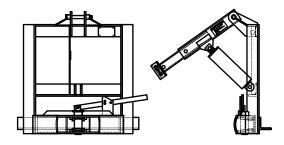
HENDERSON HITCHES



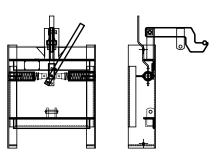
QUICK LINK Plow Portion



QUICK LINK Truck Portion



PIN & LOOP LOW PROFILE HITCH Truck Portion



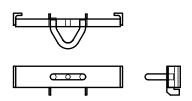
HUSTING HITCH Truck Portion 29" & 34"

Ħ

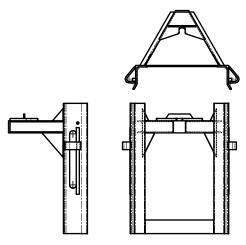


Toll Free: (800) 359-4970 www.hendersonproducts.com

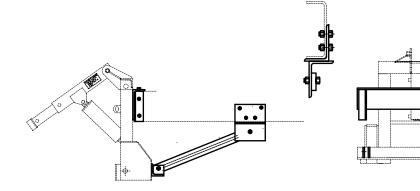
© Henderson Products, Inc., a division of Douglas Dynamics, LL.C., reserves the right in pursuit of continuous product improvement to change specifications used herein. As a custom manufacturer of truck bodies, truck equipment and brine systems, additional product options may be available that are not shown here.



OSCILLATING LOOP Plow Portion



HUSTING HITCH Plow Portion 29" & 34"



BUMPER TO FRAME KIT